



Table of Contents

Page No.	Particulars
1	Market Commentary
2	Market Summary and Numbers that matter
3	G-Sec Yields, Currency Futures, Dollar Index, Key Commodities Tracker & Index Trend Analysis
4	Nifty Technical
5	Nifty Futures
6	Bank Nifty Futures
7	Nifty Options
8	Disclaimer

MARKET COMMENTARY

Indian equity benchmarks failed to hold gains on Thursday, with both Sensex and Nifty ending in red terrain. The start of the day was on a strong note, as the Department for Promotion of Industry and Internal Trade (DPIIT) has launched a regulatory compliance portal that will act as a bridge between citizens, industries and the government to minimize burdensome compliances. It will also act as a first-of-its-kind central online repository of all central and state-level compliances. Markets remained positive for the most part of the session, after Reserve Bank said India's GDP is within the striking distance of attaining positive growth, observing that the letter 'V' in the V-shaped recovery stands for vaccine. The Indian government launched the world's biggest vaccination drive on January 16 to protect people from COVID-19.

However, in the last hour of the trade, key indices cut all of their gains to end in red terrain, impacted with Fitch Ratings' statement that India's medium-term growth potential is at around 6.5% but weak implementation of reforms, combined with continued financial sector problems, could lower its potential. It said the revival of the reform agenda is among the Indian government's policy responses to the Covid pandemic shock. Adding more worries, the rating agency Crisil in its latest study report has stated that the combined fiscal deficit of the states will hit a peak of Rs 8.7 lakh crore or 4.7 per cent of their Gross Domestic Product (GDP) this fiscal (FY21) on the back of steep fall in tax collections owing to disruptions inflicted by the pandemic.

On the global front, European markets were trading higher amid cautious optimism following the inauguration of US President Joe Biden and ahead of the latest ECB policy meeting. Asian markets ended mostly higher on Thursday, after the Bank of Japan decided to leave its monetary policy unchanged on Thursday and raised the growth projections. The board voted 7-1 to retain the interest rate at -0.1 percent on current accounts that financial institutions maintain at the central bank. The bank will continue to purchase necessary amount of Japanese government bonds without setting an upper limit so that 10-year JGB yields will remain at around zero percent.

-



MARKET SUMMARY

Domestic Indices	Close	Points	% Change
SENSEX	49625.76	-167.36	-0.34
NIFTY	14590.35	-54.35	-0.37
MIDCAP	18988.32	-168.00	-0.88
SMLCAP	18615.10	-128.29	-0.68
BSEFMC	12691.69	-45.48	-0.36
AUTO	23358.02	-14.05	-0.06
POWER	2117.41	-11.79	-0.55
REALTY	2610.81	-68.65	-2.56
BSE IT	26404.76	-161.47	-0.61
BANKEX	36485.54	-351.19	-0.95
OIL GAS	14737.55	-241.03	-1.61
METAL	11997.95	-296.38	-2.41
INDIA VIX	22.18	0.63	2.92

ADVANCE-DECLINE

Index	Advance	Decline	Unchanged
NSE	599	1364	64
BSE	1036	1983	169

MARKET TURNOVER (₹ in Crs)

Segment	Current	Previous	Net %
BSE CASH	5479	4456	23
NSE CASH	81117	65704	23
NSE F&O	6906327	3342185	107

KEY INDICES RATIOS

INDEX	P/E	P/B	Dividend Yield
NIFTY	39.41	4.13	1.09
SENSEX	34.36	3.38	0.80

FII & DII - CAPITAL MARKETS (₹ in Crs)

FII-DII*	Buy	Sell	Net
DII	5054	6093	(1039)
FII	9104	7489	1615

Note: FII & DII Figures are provisional

FII DERIVATIVES (₹ in Crs)

FII	Buy	Sell	Net
Index Futures	4640.63	3538.45	1102
Index Options	545737.20	543688.57	2049
Stock Futures	15582.21	15777.57	(195)
Stock Options	16528.44	16451.23	77

PUT-CALL RATIO

Index	Current	Previous
NIFTY	1.29	1.44
BANK NIFTY	0.85	0.93

SECURITIES BAN FOR TRADE IN F&O FOR 22-01-2021

IDEA
SAIL
SUNTV



10-YEAR GOVERNMENT SECURITIES YIELD

Country	Current	Previous	% Chg
INDIA	5.957	5.942	0.25
USA	1.087	1.090	-0.28

DOLLAR INDEX

Dollar Index	Current	Previous	% Chg
DXY	90.19	90.47	-0.31

CURRENCY FUTURES

Expiry	Close	Chg Point	% Chg
27-Jan-21 USD-INR	73.02	-0.05	-0.07
27-Jan-21 EUR-INR	88.63	0.08	0.10
27-Jan-21 GBP-INR	100.17	0.14	0.14
27-Jan-21 JPY- INR	70.60	0.21	0.30

KEY COMMODITIES TRACKER

Commodity	Current	Chg Point	% Chg
Gold	1863.98	-6.22	-0.33
Silver	25.70	-0.13	-0.50
Crude-Oil	53.18	-0.12	-0.23
Brent-Crude	56.06	-0.02	-0.05

INDEX TREND ANALYSIS

INDEX	CLOSE	S2	S1	PIVOT	R1	R2	DAILY	WEEKLY	MONTHLY
NIFTY	14590	14384	14487	14620	14723	14857	Buy	Buy	Buy
SENSEX	49625	48951	49288	49736	50073	50521	Buy	Buy	Buy
NIFTY FUTURES	14640	14381	14510	14638	14767	14895	Buy	Buy	Buy
BANK NIFTY	32187	31481	31834	32338	32691	33195	Neutral	Buy	Buy
CNX IT	26450	25997	26224	26548	26775	27099	Buy	Buy	Buy
CNX MIDCAP	21927	21462	21695	22060	22293	22658	Neutral	Buy	Buy
CNX SMALLCAP	7391	7271	7331	7423	7483	7574	Neutral	Buy	Buy



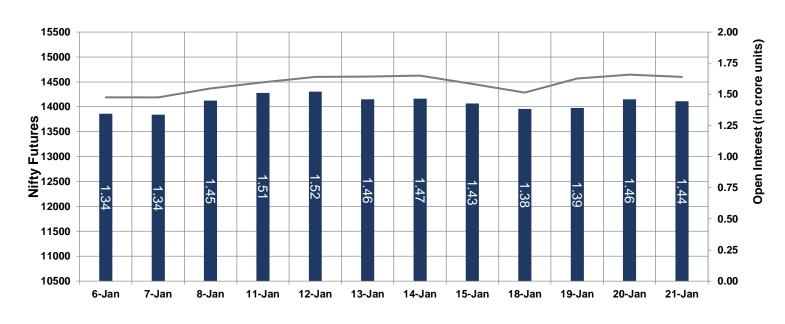
<u>NIFTY TECHNICAL & INDICES LEVEL</u>

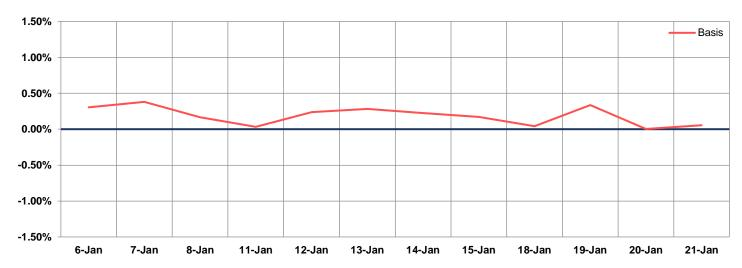


➤ Nifty Cash prices have settled at 14590.35 down by 0.37 percent from the previous close. On the upper side it has resistance of **14640** and **14720** levels, while lower side it has support of **14480** and **14350** levels. Intraday traders should be cautious and take position accordingly.



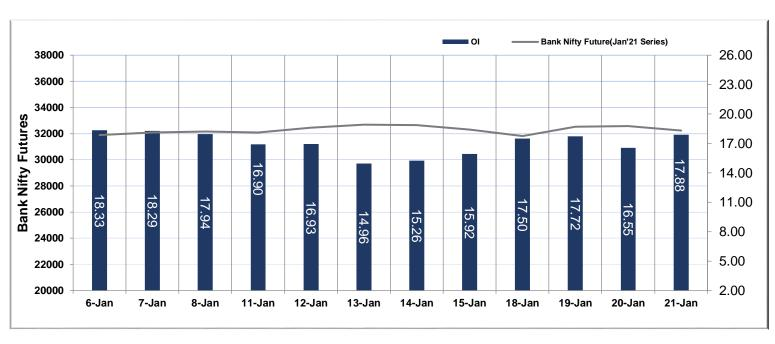
NIFTY FUTURES

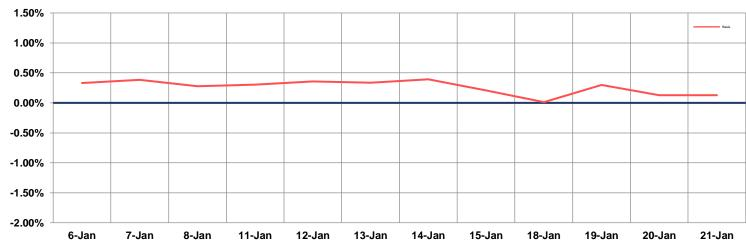






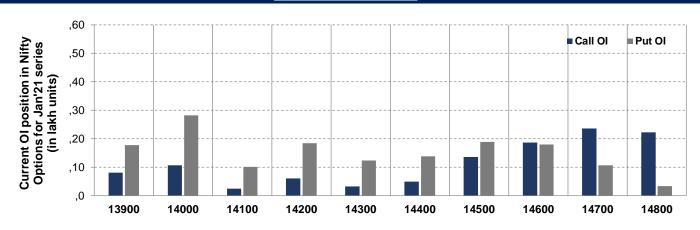
BANK NIFTY FUTURES

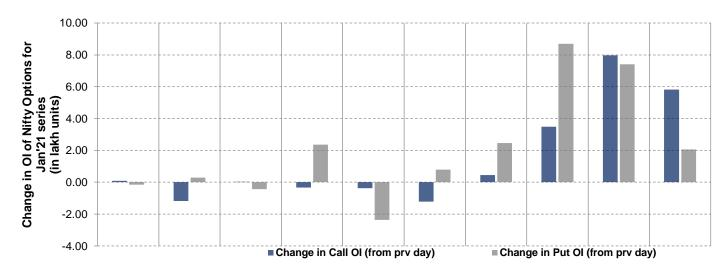






NIFTY OPTIONS





- Among Nifty calls 14,700 SP from the Jan month expiry was the most active call with an addition of 0.80 million in open interests.
- > Among Nifty puts 14,000 SP from the Jan month expiry was the most active put with an addition of 0.03 million in open interests.
- > The maximum OI outstanding for Calls was at 14,700 SP (2.40mn) and that for Puts was at 14,000 SP (2.82mn)



Disclaimer:

The Information provided by SMS or in newsletter or in any document has been prepared by Shah Investor's Home Ltd (SIHL). The Information provided by SMS or in newsletter does not constitute an offer or solicitation for the purchase or sale of any financial instrument or as an official confirmation of any transaction. The information contained herein is from publicly available data or other sources believed to be reliable, but we do not represent that it is accurate or complete and it should not be relied on as such. SIHL or any of its affiliates/ group companies shall not be in any way responsible for any loss or damage that may arise to any person from any error in the information contained in this report or SMS. This Information provided by SMS, reports or in newsletter is provided for assistance only and is not intended to be and must not alone be taken as the basis for an investment decision. The user assumes the entire risk of any use made of this information. Each recipient of this Information provided by SMS, report or in newsletter should make such investigation as it deems necessary to arrive at an independent evaluation of an investment in the securities of companies referred to in this information provided by SMS, report or in newsletter (including the merits and risks involved), and should consult his own advisors to determine the merits and risks of such investment. The investment discussed or views expressed may not be suitable for all investors. This information is strictly confidential and is being furnished to you solely for your information.

The information should not be reproduced or redistributed or passed on directly or indirectly in any form to any other person or published, copied, in whole or in part, for any purpose. The information provided by report or SMS is not directed or intended for distribution to, or use by, any person or entity who is a citizen or resident of or located in any locality, state, country or other jurisdiction, where such distribution, publication, availability or use would be contrary to law, regulation or which would subject SIHL and affiliates/ group companies to any registration or licensing requirements within such jurisdiction. The distribution of this Information provided by SMS or in newsletter in certain jurisdictions may be restricted by law, and persons in whose possession this Information provided by SMS or in newsletter comes, should inform themselves about and observe, any such restrictions. The information provided by SMS, report or in newsletter is as of the date of the issue date of report or the date on which SMS provided and there can be no assurance that future results or events will be consistent with this information. This information is subject to change without any prior notice. SIHL reserves the right to make modifications and alterations to this statement as may be required from time to time. However, SIHL is under no obligation to update or keep the information current.

Nevertheless, SIHL is committed to providing independent and transparent recommendation to its client and would be happy to provide any information in response to specific client queries. Neither SIHL nor any of its affiliates, group companies, directors, employees, agents or representatives shall be liable for any damages whether direct, indirect, special or consequential including lost revenue or lost profits that may arise from or in connection with the use of the information. Past performance is not necessarily a guide to future performance. The disclosures of interest statements incorporated in the Information provided by SMS, report or in newsletter are provided solely to enhance the transparency and should not be treated as endorsement of the views expressed in the report. The analyst for this report certifies that all of the views expressed in this report accurately reflect his or her personal views about the subject company or companies and its or their securities, and no part of his or her compensation was, is or will be, directly or indirectly related to specific recommendations or views expressed in this report.

About Us:

Shah Investor's Home Ltd (SIHL) is an ISO 9001:2015 Certified financial Services Company established in 1994 at Ahmadabad, Gujarat. Customer satisfaction is guaranteed through our diversified product portfolio, professional management and customer first attitude. SIHL was the first broking house in Gujarat with membership in National Securities Depository Ltd (NSDL) and was the first broking name providing services in NSE F&O in Ahmedabad. Today, SIHL ranks among the top most players in Gujarat in retail stock broking area with 45 branches, 350 franchisee across India and providing service to more than 1,25,000 clients.